





### QUALITY

Our products are designed to keep pace with your active lifestyle and look good doing it. We believe in every single product we supply, which is why we back them with a lifetime transferable limited warranty.

### SERVICE

Belgard and the Oldcastle APG family of brands offer international reach backed by a regionalized infrastructure of more than 150 operating locations.

With localized service, every town is our town.

### **EXPERTISE**

For over 25 years, Belgard has set the standard for hardscapes. Our network of Belgard Authorized Contractors are CMHA Certified Concrete Pavers Installers trained to deliver superior craftsmanship. We back both contractors and homeowners with resources for every step of the process from inspiration to installation and beyond.

### INNOVATION

With over 20,000 hours each year dedicated to research and development, our products provide the highest level of craftsmanship, set the industry standard for quality, and guide industry trends.

### DESIGN

We don't just create products for outdoor spaces – we bring your outdoor vision to life. With a wealth of planning tools and design inspiration, we help turn outdoor dreams into an enduringly beautiful reality.




#### TABLE OF

# **CONTENTS**







# 04

#### **DISCOVER**

Education and inspiration to help you plan and design the ideal outdoor living space.

- 4 Top Trends
- 10 Colors, Textures & Shapes
- 16 **Exclusive Technologies**
- 22 Design and Planning Tools

# 30

#### **PRODUCTS**

The industry's top hardscapes and accessories for bringing your outdoor vision to life.

- 30 Pavers
- 52 Porcelain
- 62 Wall Systems
- 86 Caps, Coping, Edgers & Steps
- 100 Kitchens & Fire Features
- Accessories

# 120

#### **RESOURCES**

Additional resources to guide product selection and ensure a lifetime of enjoyment.

- 120 **Product Warranty**
- 122 **Color Swatches**
- Collection Reference Chart
- 127 Resources
- 129 Index

























PERMEABLE MODULAR

DURAFUSION" TECHNOLOGY

COLORTECH" SEALED

DRIVEWAY

LOW SOLAR HEAT ABSORPTION

UNIFORM APPEARANCE

VARIATION

MODERATE





## **VERTICAL ELEMENTS**

MURRAY COUNTY, GA


Add dimension to your space with outdoor features like vertical gardens and fire features. A versatile material for building a wide variety of outdoor features, our Artforms™ Modular Panel System can even be used as wall cladding to add a dramatic visual effect.

## THE EVOLUTION OF CURB APPEAL

ANASTASIA ISLAND, FL

Increasing in popularity, a seldom-used front or side yard space can be easily transformed into an inviting retreat for quiet conversation or small gatherings with friends and family.







# ENHANCE YOUR OUTDOOR EXPERIENCE

GLENDALE, AZ

Strategic lighting, irrigation systems and electrical wiring are a must for outdoor entertaining. Thoughtfully integrating these elements creates an inviting atmosphere that transforms your space. Belgard helps you take it to the next level with ways to conceal these elements in paver designs.






# MAKE A NATURAL CONNECTION

NEW YORK CITY, NY

Biophilic design reconnects us with nature, reduces stress, improves cognitive function, and enhances our well-being. Hardscape products with natural textures pair well with vegetation to soften a space and create a calming, grounding effect.





# THE BOLD AND THE COLORFUL

Combine oversized pavers and vibrant colors as design focal points. These unique pieces make a bold visual statement to show off your individual style.







Belgard partnered with Tan France to help create his dream home in Salt Lake City. Check out how our products transformed his space.

TAN FRANCE HOME

# TRADITIONAL WITH A TWIST

SALT LAKE CITY, UT

Eclectic charm can co-exist with balance when you mix traditional paver textures and patterns with bolder designs and accessories. Color can also play an integral part in bringing an overall design to life.



### MIXED MATERIALS

DUNWOODY, GA

Mix and match styles to further enhance your design by combining pavers with complementary materials like composite decking, faux turf or decorative stone. These contrasting outdoor materials add texture and dimension to enhance the aesthetic appeal of your outdoor space.

InstaDeck® Outdoor Flooring provides a seamless transition by using a snap-together tile system that installs MoistureShield® deck boards at the same height as our pavers.




MOISTURESHIELD.COM/INSTADECK

# ELEMENTS WORKING IN TANDEM

SCOTTSDALE, AZ

Soothing fountains and dancing flames combine for an amazing outdoor accent around the pool, on the patio, or anywhere you want to make a statement.





Belgard is a pioneer in the use of color for hardscapes. Our rigorous R&D department continually researches design trends and refines processes for transforming locally sourced aggregates into rich color tones that maintain their beauty for a lifetime.





Cheswick









Use color and texture to enhance your designs. For subtle accents, vary textures within the same color family. For a more dramatic effect, accent with a contrasting color. For heightened visual interest, vary both color AND texture.

Newport Gray

YOUR IMAGINATION HAS NO LIMITS

YOUR COLOR CHOICES SHOULD BE NO DIFFERENT.





Anthracite



Midnight





Rosewood



From rich, warm earth tones to grays and serene neutrals, we have the ideal shade and coordinating colors across our most popular styles to enhance your home.










Hickory

Due to the natural materials in our products, colors may vary from those shown in our catalog. We recommend viewing actual product samples with your contractor to ensure you choose the perfect color and finish for your project.

Sepia



#### **PAPYRUS**\*\*

This new modular marvel features clean modern edges, with a unique face that mimics the look of handtooled striations and the texture of organic textiles.

# DO YOU FEEL IT?

Hardscapes are not limited to a few natural tones and flat textures. With our continued innovations in paver textures, you can add visual interest and dimension to your hardscape project.



Smooth



Wood-look



Hand-tooled



Slate



Flamed





Textile

Tumbled



Sculpted



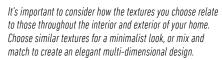
Split




Porcelain



Quarried








Use patterns, shapes and colors to add whimsy to a design or to define sitting areas or entertainment zones.

DESIGN TIP

# ADD YOUR OWN TWIST

Belgard's square and rectangular pavers form the foundation for traditional driveways, patios, and walkways. If you're looking to add scale and unique designs, try using geometric shapes to create curves and dimension for either a subtle accent or a dramatic look.





#### THE BENEFITS OF

# PERMEABLE **PAVERS**

Our selection of permeable pavers combines strength, functionality & aesthetics to provide an alternative solution for stormwater management in a variety of applications.

#### WATER HARVESTING

Reduce water demand for landscaping by designing a permeable paver system that harvests and recycles rainwater.

#### ELIMINATE STANDING WATER

Improve site drainage to avoid pooling water where mosquitos can breed.

#### REPLENISH ADULEERS

Permeable pavers filter water, removing contaminants and ensuring receiving waters and ecosystems are self-sustaining.

#### MANAGE RUNOFF

Aid landscaping by reducing erosion that occurs when grass is dry or dead.

#### FLOOD PREVENTION

Permeable pavers can absorb rainwater at a rate of over 500 inches per hour, eliminating runoff.



#### PERMEABLE JOINT INFILL OPTIONS

Work with your local Belgard sales representative to design the ideal permeable pavement system to suit both your aesthetic and water management needs.









#### **EXCLUSIVE PAVER TECHNOLOGY FOR**

# LIMITLESS DESIGN POSSIBILITIES

Belgard's modular paver lines were created to save time on design and installation. Available in many styles, shapes, sizes and textures, these pavers are designed to work together seamlessly to create a limitless number of patterns.

#### INCREASED CREATIVITY

Create bold geometric patterns, add a fun border, incorporate a faux paver rug, or visually divide your space into separate entertainment zones.

### EFFICIENT INSTALLATION

With common nominal sizing, even intricate mixand-match patterns can be quickly installed with fewer paver cuts. This means you get the look you want with less installation time and less waste.

### EXCLUSIVE MIX & MATCH TECHNOLOGY

Belgard is the only paver producer with multiple styles in identical nominal sizing. Mix colors. Mix textures. Mix shapes. It all fits together to create truly unique designs.









#### PATTERN PLAY

# THIS OR THAT

With Belgard's multitude of paver styles, shapes and colors, you can create the ideal design to show off your unique personality. Find inspiration here and then visit our website to find a pro installer to make your dreams a reality.







We've done the design work for you! Scan for more ideas on how to mix and match our modular paver lines to create unique and intricate patterns.



BASKET WEAVE









ARTFORMS™ MODULAR PANEL SYSTEM

# MORE OUTDOOR LIVING FEATURES WITH LESS HASSLE

This revolutionary system utilizes a large-format modular panel system to create infinite design possibilities with ease. High-strength concrete is mechanically fastened with stainless steel hardware creating durable outdoor features with little to no mess or disruption.



# DIGITAL TOOLS TO HELP YOU PLAN

WITH SOLUTIONS FOR ANY BUDGET

Whether you're just getting started or already have an idea of what you want, we have the resources to help get you through the inspiration phase and solidify your vision.











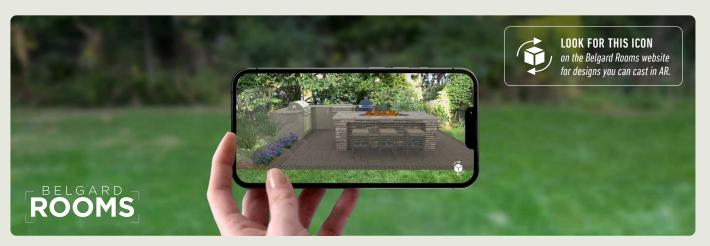
01

#### DISCOVER YOUR STYLE

Explore our Belgard Rooms style quiz. With just a few questions about your vision, needs and personal style, we'll provide recommendations to refine your vision. 02

#### FIND YOUR IDEAL SPACE

Filter predesigned outdoor room templates by size, style, function and feature.



03

#### SEE IT IN YOUR YARD

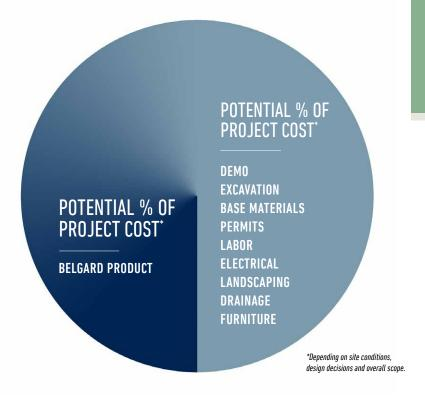
Use your smart phone to visually cast Augmented Reality (AR) designs into your yard so you can literally walk into the design and test where elements could go and how you could live in that space. Share your favorite designs with your contractor to start planning.



BELGARD.COM/ROOMS

### BUDGET CONSIDERATIONS

Construction projects rarely proceed exactly as initially designed and quoted. Unforeseen complications and decisions during construction can affect costs, which vary based on site conditions, project size, finishes, and more. Pavers and wall products may only account for 20% of the total cost. Choose products you'll enjoy long-term without compromising.







#### CUSTOMIZING YOUR SPACE

Expanding the project footprint or adding features can raise costs but also significantly boost functionality and enjoyment. Popular upgrades include shade, lighting, fire features, and cooking areas. Work with your contractor to optimize your space within budget, explore financing options, or plan phased construction over time.

# START YOUR PROJECT TODAY

A DESTINATION WELL WORTH THE JOURNEY

With the complexities that go into an outdoor project, getting started can be overwhelming. And sometimes, unexpected delays can make the process seem even more daunting. Our comprehensive project guide can help prepare you for each phase of the process from inspiration to installation and beyond. Let's walk the path together.







PLAN YOUR PROJECT

FIND A CONTRACTOR

2 WEEKS

DESIGN YOUR SPACE



Seek out inspirational ideas and research local restrictions. And remember, how you plan to use the space is as important as how you want it to look.



Whether working with a referred contractor or using our resources to find one, this is the phase where you solidify your project timeline and begin product selection.



This is the fun part, but sometimes it can take some time to get the design just right. Check out our Belgard Rooms platform to give yourself a head start.

Belgard.com/Rooms

Spring and Summer are the busiest seasons for contractors. Start planning during Winter and source your contractor weeks or even months prior to the start of your project.

PLANNING TIP





### INSTALLATION 2-12 WEEKS

# AFTER INSTALLATION

6 WEEKS-12 MONTHS



Permit requirements, weather and other delays can sometimes make progress seem slow. But Belgard's innovative systems help speed installation to get you living in your space sooner.




Don't forget to have your pavers sealed and to register your warranty. Now you're ready for a lifetime of outdoor living enjoyment!

Belgard.com/Warranty

# GET DETAILED PLANNING TIPS




DOWNLOAD THE FULL PROJECT GUIDE



### QUALITY FOR LIFE

Belgard has taken the artistry of handcrafted stone to a higher level. Through research and innovation, we've developed a deep understanding of how to make modern, best-in-class hardscape products that fit the lifestyle of today's homeowners and commercial developments, while still honoring the artisans of old.





## INTENTIONAL AT EVERY STEP

Every step of our manufacturing process incorporates rigorous research, testing and quality assurance. Whether our teams are designing a new surface texture, validating a color formula, or inspecting finished product for defects, we demand the highest quality from each of our facilities across North America. We believe in creating world-class building products that stand the test of time.


See our lifetime warranty on page 120.

#### ANY PROJECT, ACROSS NORTH AMERICA

# BELGARD HAS YOU COVERED

Belgard is the **only** hardscape company with everything you need for any outdoor living project. From driveways and outdoor kitchens to poolscapes and engineered retaining walls, we've got you covered. Classic styling to bold contemporary looks, we've got you covered. Metropolitan terraces to remote rural escapes, we've got you covered. Across the U.S. and Canada, you guessed it, we've got you covered.













#### **ENVIRONMENTAL COLLECTION**

# **AQUALINE**

PERMEABLE PAVER | 80MM









The clean modern lines of this environmentally friendly paver are enriched with DuraFusion Technology for enhanced color, texture and wear resistance.







### **DESIGN TIP**

To eliminate stormwater runoff and improve water quality, use Aqualine Pavers. They remove the need for traditional drainage and detention requirements, which saves space and money.

COTSWOLD MIST 🤝



12 x 12

6 x 12

6 x 6

SQ FT/PALLET: 72

SQ FT/PALLET: 72

SQ FT/PALLET: 84

#### ARTISAN COLLECTION

# **BASALT**

3-PIECE PAVER | 60MM







Now in a large-format size, the distinct character of hammered stone is enriched by DuraFusion Technology and factory-applied ColorTech sealant for an enhanced texture and ultimate durability.





MIDNIGHT 🤝







9 x 18 18 x 18

BASALT 18 | 3-PIECE SQ FT/PALLET: 112.5 HERITAGE COLLECTION

# BELGIAN COBBLE®

PAVER | 60MM







Emulating the look of stones found lining a mountain creek bed, this multipiece system has seven unique shapes for creating random patterns and picturesque settings.











MIDNIGHT

MOONLIGHT



#### HERITAGE COLLECTION

#### **BROOKLYN**

PAVER | 60MM









Its warm, weathered stone appearance and texture delivers a timeless look enriched with DuraFusion and factoryapplied ColorTech sealant for an enhanced texture and ultimate durability.











FINISHING TIP Brooklyn Pavers work well as a border, an accent band, or to define the transition from one outdoor room to another.

SCANDINA GRAY 🤝

MIDNIGHT 🤝



HERITAGE COLLECTION

### **CHARLESTONE**

3-PIECE PAVER | 60MM













Reminiscent of early American streets, these pavers feature the timeless look of weathered hand-cobbled stone with the added protection of factory-applied sealant for enhanced resistance from stains or fading.













BLACK DIAMOND 💍

BRITTANY BEIGE 💍

GALWAY 💍

SCANDINA GRAY 💍

#### STYLE TIP

Since Charlestone pavers are compatible in sizing with Origins and Dimensions paver lines, incorporate all three in your design to achieve a balanced blend of classic and modern aesthetics.

6 x 6

6 x 9

6 x 12

METROPOLITAN COLLECTION

### $\mathsf{DIMENSIONS}^{^{\mathsf{M}}}$


3-PIECE SYSTEM | 60MM | 80MM\*




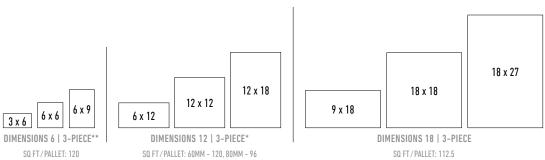




The contemporary lines and linear surface of Dimensions, enriched with DuraFusion Technology for enhanced color, texture and wear resistance.







\*80mm is only available in Dimensions 12
\*\*Dimensions 6 & 80mm are only available
in Scandina Gray & Shaded Gray

METROPOLITAN COLLECTION

### $\mathsf{DIMENSIONS}^{^{\mathsf{T}}}$


SLAB | 60MM








The expansive size is distinguished by clean, crisp lines and a smooth, linear surface, enriched with DuraFusion Technology for enhanced color, texture and wear resistance.





24 x 36 15 x 30\*\* 9 x 18\* SQ FT/PALLET: 112.5 SQ FT/PALLET: 93.75 SQ FT/PALLET: 120

\*9 x 18 is only available in Anthracite, Hickory & Scandina Gray \*\*15 x 30 is only available in Hickory & Scandina Gray

#### METROPOLITAN COLLECTION

### **DIMENSIONS**<sup>™</sup>

PAVER | 60MM









Accentuate contemporary style with a smooth, linear surface to create borders and inlaid designs that are captivating and timeless.









MIDNIGHT 🦻



MOONLIGHT 🤝

#### DESIGN TIP

Incorporate Dimensions Pavers into larger paver patterns to create unique designs and focal points.

3 x 9

6 x 9

SQ FT/PALLET: 103

SQ FT/PALLET: 120

HERITAGE COLLECTION

### HOLLAND STONE

PAVER | 60MM







The classic architectural appearance is derived from a smooth face and clean lines and enriched with DuraFusion Technology for enhanced color, texture and wear resistance.









COTSWOLD MIST 🤝



MIDNIGHT 🤝

#### STYLE TIP

Use the contrasting colors of Holland Stone pavers to create borders or inlays within larger paved areas to add a decorative touch.


4 x 8


### MEGA-ARBEL®

PAVER | 60MM



The look of flagstone is expressed by this paver's irregular shape, slightly uneven texture and large dramatic scale. False joints create a random look that adds to its natural appeal.







ASHBURY HAZE



ASPEN



NEWPORT GRAY



### **ORIGINS**<sup>™</sup>


3-PIECE SYSTEM | 60MM | 80MM\*




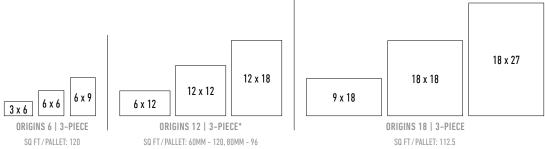




Emulating the look and texture of natural stone, this paver system offers earthy tones and a chiseled face enriched with DuraFusion Technology for enhanced color, texture and wear resistance.







\*80mm is only available in Origins 12
\*\*Origins 12 80mm is only available in Iron Bay

#### **ORIGINS**<sup>™</sup> PAVER | 60MM









With the ideal shape and size for driveways, small patios and borders, the subtle chiseled stone face is enriched with DuraFusion Technology for enhanced color, texture and wear resistance.







DESIGN TIP

Use Origins 6 x 9 pavers to frame any space or to add inset designs for sharp, defining looks.

MIDNIGHT 🤝



6 x 9

SQ FT/PALLET: 120

ARTISAN COLLECTION

### PAPYRUS<sup>™</sup>

3-PIECE PAVER | 60MM







An organic textural experience with modern elegance, this paver's unique face offers an upscale hand-tooled look enriched with DuraFusion Technology for enhanced color, texture and wear resistance.





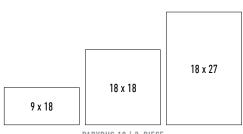




SCANDINA GRAY 🤝



SEPIA 🤝



PAPYRUS 18 | 3-PIECE SQ FT/PALLET: 112.5

#### HERITAGE COLLECTION

### SLATON PLUS

TUMBLED PAVER | 70MM





Multi-dimensional tones, tumbled edges and chiseled textures mimic the appearance of weathered slate, enriched with DuraFusion Technology for enhanced color, texture and wear resistance.







#### FINISHING TIP

To create a tailored finished look, choose a paver with a contrasting color or texture to use as a border.

See Dimensions paver on page 38

BLU IRON 😽



81/4 x 51/2

SQ FT/PALLET: 76

SQ FT/PALLET: 81

11 x 81/4

13¾ x 13¾

SQ FT/PALLET: 83

**ENVIRONMENTAL COLLECTION** 

### TURFSTONE\*

GRID PAVER | 80MM





An open lattice grid design offers turf or gravel infill, creating a unique hardscape design that works in harmony with nature.



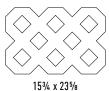





#### DESIGN TIP

Use grid pavers to help eliminate standing water and control soil erosion. Their design allows rainwater to gradually filter back into the soil.

GRAY



SQ FT / PALLET: 106.67





#### NOON

WOOD FINISH | 20MM





MODERATE VARIATION





Warm and stylish, this contemporary expression of simplicity combines the look and feel of natural wood with the durability of porcelain.









EMBER NN 02 ST



HONEY
NN 03 ST

#### FINISHING TIP

Techniseal® NextGel® Porcelain Paver Jointing Sand is a faster & cleaner

solution for grouting porcelain pavers. No mixing required.

See page 118 for more Techniseal products





## STONE FINISH | 20MM





Minimalist styling inspired by nature is found with this versatile porcelain paver. Characteristics of stone and cement embody its texture to offer a simple, yet elegant look.







NM 01







LAND NM 05

24 x 24

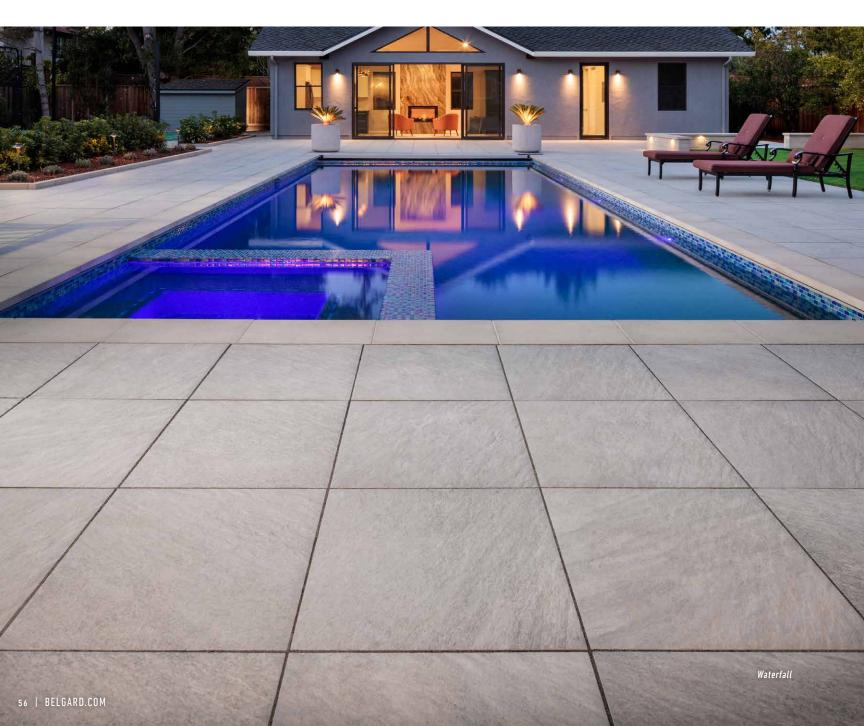
### QUARZITI 2.0

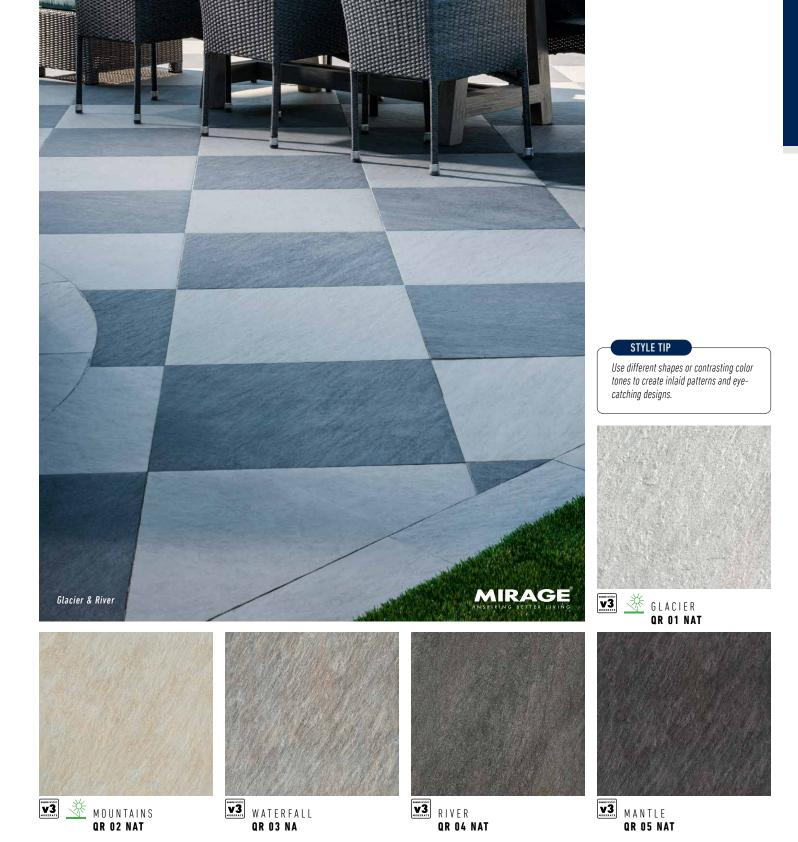
STONE FINISH | 20MM





This interpretation of natural quartz incorporates a gentle shading effect with the authentic diversity and subtle iridescence of natural elements.





24 x 24

SQ FT/PALLET: 232.5 SQ FT/PALLET: 271.25

24 x 48



#### **TRAVERTINI**

TRAVERTINE FINISH | 20MM







SLIGHT Ariation HIGH VARIATION



Resembling the natural texture of travertine, these large-format slabs create upscale and timeless spaces with multiple aesthetic options, including linear vein or softer cross-cut looks.





24 x 24

SQ FT / PALLET: 232.5

24 x 48

SQ FT/PALLET: 271.25



PCS / PALLET: 108

\*Only available in 24 x 48
\*\*Unico 2.0 only avilable in Pearly Cross & Misty Cross

### UNICO 2.0

COPING | 20MM









HIGH VARIATION



Enhance outdoor spaces with the refined look of this premium coping featuring polished round edges for pools, garden walls and steps in styles to complement a variety of porcelain paver styles.











#### **ASHLAR TANDEM**™

RETAINING | FREESTANDING



Virtual joints and a chiseled face create the look of a random stone facade for the versatile Tandem system that can build pillars, garden walls and stylish outdoor kitchens and features.









NEWPORT GRAY

SCANDINA GRAY

SHELBY BLEND

# BRISA WALL RETAINING | FREESTANDING



Create striking retaining walls, garden walls and outdoor kitchens with the realistic look of chiseled cut stone.









FINISHING TIP

Add hardscape lights to pillars and walls to improve a phinose and pichttime.

to improve ambience and nighttime visibility. **See page 116** 

H E R I T A G E M O O N L I G H T

NEWPORT GRAY

H x W x [

6x6x5

6 x 10 x 5

6 x 16 x 5

6x6x8

6 x 10 x 8

6 x 16 x 8

3 x 8 x 13½ CAP


SQ FT/PALLET: 68

Corner & end units available. Scan product QR code for details. HERITAGE COLLECTION

# DIAMOND® RETAINING



Features a split-stone face available with straight or beveled edges for the creation of straight or curved walls and terraces.









 $\mathsf{C}\,\mathsf{H}\,\mathsf{A}\,\mathsf{R}\,\mathsf{C}\,\mathsf{O}\,\mathsf{A}\,\mathsf{L}$ 

COTSWOLD MIST





DESERT TAN

GRAPHITE





GRAY

PLUM BROWN


SQ FT/PALLET: 35.52 PCS/PALLET: 72


### DIAMOND PRO° QUARRIED

RETAINING



Aesthetically pleasing, the look of natural unearthed stone is defined with a rugged face texture that adds depth and character to each block, especially for retaining walls.







ASHWOOD



NEWPORT GRAY

8 x 18 x 12

WALL BLOCK
SQ FT/PALLET: 36


4 x 18 x 12

4" CAP SQ FT/PALLET: 67.5 Corner unit available. Scan product QR code for details. METROPOLITAN COLLECTION

# DIAMOND PROS SMOOTH RETAINING



Modern and sleek, the refined look and smooth texture combine with the time-tested strength of the Diamond Pro System to offer elegantly durable retaining walls.











FOUNDRY MIDNIGHT MOONLIGHT

NEWPORT GRAY

I x W x D

8 x 18 x 12

WALL BLOCK SQ FT/PALLET: 36 4 x 18 x 12


**4" CAP** SQ FT/PALLET: 67.5 Corner & Column units available. Scan product QR code for details.



#### DIAMOND PRO STONE CUT® RETAINING



Ideal for large-scale projects, this wall system features a classic rough-hewn split stone face with a weathered look







ILLINOIS SERIES







BROWN STONE



GRAY STONE

ILLINOIS SERIES

RIVER BLEND



SAND STONE

FINISHING TIP

A terraced design can soften the look of tall walls, offering space for plantings and creating the look of a vertical garden.

ASHBURY HAZE

GASCONY TAN

PEWTER

8 x 18 x 12

WALL BLOCK SQ FT/PALLET: 36 4 x 18 x 10½


4" CAP PCS/PALLET: 80 Corner unit available. Scan product QR code for details.


# DIAMOND PRO<sup>®</sup> STRAIGHT

RETAINING



With tailored beveled edges, the splitface texture of this wall offers a classic look featuring a uniform surface and a time-worn organic appearance and is ideal for large-scale projects.





8 x 18 x 12

WALL BLOCK

SQ FT / PALLET: 36

4 x 18 x 10½ 4" CAP

PCS/PALLET: 80


Corner unit available. Scan product QR code for details.


### HIGHLAND STONE


RETAINING | FREESTANDING



The rough-hewn face and multiple pieces of this wall provide a natural stone aesthetic with a rustic handstacked look. Each block has a rugged, varied split-stone appearance.









MAJESTIC GRAY





BROWN STONE



GRAY STONE



RIVER BLEND

SAND STONE

6 x 6 x 9

6 x 12 x 9

6 x 18 x 9

6 x 6 x 12 6 x 12 x 12

6 x 18 x 12

3 x 18 x 13

Corner/Column unit available. Scan product QR code for details.

3-PIECE FREESTANDING WALL SQ FT/PALLET: 20 SQ FT/PALLET: 29

3-PIECE RETAINING WALL SQ FT/PALLET: 20 SQ FT/PALLET: 27

XL CAP PCS / PALLET: 72

#### NATURAL COLLECTION

#### LAMINA TANDEM™

RETAINING | FREESTANDING



The look and feel of multiple layers of natural stacked stone defined by a chiseled texture and a unique z-shape that allows for a seamless connection between units.









#### **IDEA STARTER**

Use Lamina Tandem to create distinctive outdoor living spaces, such as terraces and raised gardens.

SCANDINA GRAY

SIENNA BLEND

PEWTER

METROPOLITAN COLLECTION

#### MELVILLE TANDEM™

RETAINING | FREESTANDING



A distinctive smooth face and large format size provides a modern aesthetic for a wide variety of outdoor living projects including retaining walls, kitchens, built-in seating and more.









#### IDEA STARTER

Built-in planters are an excellent way to add dimension and color to patios and entryways.

ANTHRACITE

NEWPORT GRAY

SCANDINA GRAY

METROPOLITAN COLLECTION

### MELVILLE" WALL

GARDEN | FREESTANDING



Distinctive smooth faces, subtle edges and clean design make this wall stand out for the modern aesthetics it provides. System is comprised of a double-sided wall unit, along with a matching cap.











ANTHRACITE HICKORY

SCANDINA GRAY

SHADED GRAY

1 x M x D

4 x 20 x 10

WALL BLOCK SQ FT/PALLET: 26.67 4 x 9½ x 10

WEDGE\*
PCS/PALLET: 72

2 x 20 x 13


CAP
PCS/PALLET: 60


\*Wedge unit is only available in Anthracite & Scandina Gray

## STERLING RETAINING | FREESTANDING | COLUMN



The classic split-stone look of this retaining wall block is paired with an innovative design that allows the block to be split in half to create two-sided freestanding walls.





TEAK

#### DESIGN TIP

Sterling Wall can be used to construct steps for elevation changes.


Construction pieces available. Scan product QR code for details.


### WESTON STONE™

GARDEN | FREESTANDING



Offering the look of tumbled cut stone, this wall block is double-sided for the design flexibility to create a wide variety of garden walls and outdoor living features.













ASHBURY HAZE

COTSWOLD MIST

GASCONY TAN

MIDNIGHT

4 x 8 x 8

x 8 4 x 12 x 8

3-PIECE\*

SQ FT / PALLET: 42

4 x 16 x 8

8 | | |

4 x 12 x 8

UNIVERSAL SQ FT/PALLET: 39.6 3 x 12½ x 11

\*\*Cap is only available in Cotswold Mist, Gascony Tan & Midnight

\*3-Piece is only available in Cotswold Mist & Gascony Tan

CAP\*\*
PCS/PALLET: 96








## ANCHOR CAPS PILLAR | SEAT WALL | FIRE PIT



The natural appearance and texture of chiseled stone with integrated color throughout each cap makes it simple to complement walls, steps and planters for a complete look.







ANTHRACITE



LEATHER



LIMESTONE

Swatch represents product color only, not surface texture

24 x 24

PILLAR CAP

PCS / PALLET: 8

14 x 30

SEAT WALL CAP
PCS/PALLET: 18

30 x 30

PILLAR CAP
PCS/PALLET: 6

35 INSIDE DIAMETER 56 x 21/2

4-PIECE FIRE PIT CAP
PCS/PALLET: 8

NATURAL COLLECTION

### ESPLANADE

CAPS



The natural stone look and versatile design of these chisel-faced caps add an elegant finishing touch for walls and columns that pairs well with any architectural design.







SLATE GRAY

25 x 25

LIMESTONE

COLUMN COPING
PCS / PALLET: 16

16 x 24

WALL COPING
PCS / PALLET: 36

14 x 24

WALL COPING
PCS/PALLET: 48

12 x 24

BULLNOSE COPING
PCS/PALLET: 48

35 INSIDE DIAMETER

56 x 21/2

4-PIECE FIRE PIT CAP

PCS / PALLET: 8


Illinois, Wisconsin & Indiana Series

#### METROPOLITAN COLLECTION

## LAGUNA TO COPING | 60MM



The smooth finish of a full bullnose design and a surface with the look of polished limestone make this coping a modern-day choice. Large pieces allow for a minimal number of joints.







STYLE TIP

Coordinate water features with Laguna coping and porcelain pavers for an ultramodern look.


PEARL


143/6 x 235/8

## MARINA TO COPING | 60MM



The smooth surface texture and refined, rounded edges make this bullnose coping a classic finishing touch to enhance pools and a variety of outdoor features.







CAMBRAY TAN



COTSWOLD MIST



MIDNIGHT

NATURAL COLLECTION

## ANGLIA EDGER



Larger edger units feature a chiseled finish and tapered edges to provide an elegant complement to driveways, patios, walkways and flower beds.









COTSWOLD MIST GASCONY TAN

5¼ x 7%

5¼ x 10

5¼ x 15¾

5¼ x 17¾

## EDGESTONE EDGER



With a smooth texture and chiseled edge, these versatile edgers add a finishing touch to garden beds or can be used to define borders between different outdoor areas.









CAMBRAY TAN

CHARCOAL

TAN/BROWN

### GRANIKA STEP°

STEP UNIT



The natural granite look offers a quarried face on the step tread with smooth sides to create longer treads. The double-sided rise texture allows rotation for optimal aesthetics.














ASHBURY HAZE





NATURAL COLLECTION

## LANDINGS STEP UNIT



The weathered step tread and chiseled look of quarried limestone on the rise adds grand style to landscape level changes, while the smooth face of the remaining sides allows for greater design flexibility.





6 x 48 x 18






METROPOLITAN COLLECTION

## ARTFORMS™ MODULAR PANEL SYSTEM



Innovative large-format modular panels offer contemporary lines and the versatility to create unlimited architectural features for outdoor living spaces.





#### - DREAM HOME

Artforms was featured in the 2024 HGTV° Dream Home in St. Augustine, Florida. Belgard.com/HGTVdreamhome



MIDNIGHT Only available in 6 x 36



SCANDINA GRAY



SEPIA

18 x 36

Scandina Gray

6 x 36

SQ FT/PALLET: 81

SQ FT / PALLET: 31.5


NATURAL COLLECTION

#### BORDEAUX<sup>™</sup> SERIES

GRILL ISLAND & FIRE FEATURES



In timeless stackstone design with accents that emulate polished limestone, the components of this series transform outdoor living spaces with a coordinated, cohesive look.







PEWTER / MIDNIGHT



PEWTER / BUFF



SIENNA / BUFF

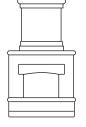


SIENNA / MIDNIGHT



00000

2'6"D x 5'11"W x 3'5"H GRILL ISLAND Grill & Doors included



2'7"D x 4'3"W x 7'8"H FIREPLACE



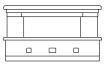


2'114"D x 3'3"W x 3'1"H Each

WOOD BOXES

Sold as a pair

2'11"D x 6'2"W x 2'5"H



3'6½"D x 7'8"W x 4'5¼"H Linear fireplace

PLEASE NOTE: All of our fireplaces and fire pits come standard as wood-burning units. However, our fireplaces and fire pits can be retro-fitted for gas burning log sets and burners. Please contact us for more details at 877-235-4273.


Be sure to check with your local municipality for any codes that may affect your installation. Grill island includes stainless grill and door set. Grill is available in propane or natural gas. Must be specified when placing order. METROPOLITAN COLLECTION

### MELVILLE<sup>™</sup> SERIES

GRILL ISLAND & FIRE FEATURES



Stunning linear design features a smooth face and subtle chamfer to deliver a sleek, contemporary look. Components work together to provide a cohesive finished look.







### **DESIGN TIP**

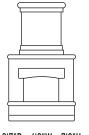
To create a cohesive look, construct landscape walls and built-in seating with Melville Wall. **See page 80**.



SCANDINA GRAY / MIDNIGHT



2'6"D x 5'11"W x 3'5"H GRILL ISLAND Grill & Doors included



2'7"D x 4'3"W x 7'8"H FIREPLACE

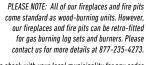


Sold as a pair

2'11%"D x 3'3"W x 3'1"H Each 2'11"D x 6'2"W x 2'5"H
WOOD BOXES LINEAR FIRE TABLE



3'6½"D x 7'8"W x 4'5¼"H Linear Fireplace



Be sure to check with your local municipality for any codes that may affect your installation. Grill island includes stainless grill and door set. Grill is available in propane or natural gas. Must be specified when placing order.

### METROPOLITAN COLLECTION

### MELVILLE" FIRE PIT



Compatible with the Elements fire pit insert, special wedge-shaped blocks of our smoothfaced Melville Wall create this circular fire pit to perfectly complement our Melville Series of walls and outdoor features.









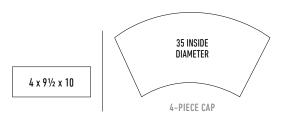




### ANTHRACITE

### ROUND FIRE PIT

543/8" outside diameter 343/8" inside diameter Stacks 4 rows high Anchor caps sold separately. See page 88 Elements inserts sold separately. See page 114



HERITAGE COLLECTION

# WESTON STONE

FIRE PIT KIT



With the look of tumbled cut stone, this fire pit makes a beautiful addition to any outdoor living space and is the ideal complement to projects with Weston Stone walls.









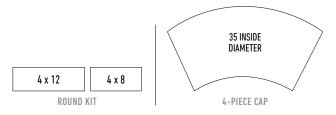
MIDNIGHT



### ROUND FIRE PIT

35" inside diameter Stacks 3 rows high

Kit can be purchased with or without fire ring insert. Adhesive is included. Cap sold separately.







FINISH YOUR SPACE

# ENHANCED COMFORT & AESTHETICS



WANT MORE STYLE OPTIONS? ELEMENTSHOME.COM





### SHADE + PRIVACY

Elements™ Pergolas and Decorative Screen Panels are the ideal way to customize your space with added shade, privacy or decorative accents. With a variety of biophilic or architectural patterns to choose from, create a unique look that enhances your personal sense of style.

Decorative Screen Panels can be incorporated throughout your backyard to tie the design together. In addition to Pergola accents and stand-alone kits, incorporate panels into selected vinyl fencing styles, as a vinyl or aluminum railing infill option, or as an alternative to under-deck lattice.

DESIGN TIP

### PERGOLAS (decorative screen panels sold separately)

Define your space and filter the sunlight without blocking airflow. Add wall panels for additional privacy.



Standard Pergola Pergola with Side Wall

### **OUTDOOR HEATERS**

Extend your outdoor living season into the cooler months with our new outdoor heaters.



Elements Classic White Slimline Electric Heater








PRIVACY SCREENS (decorative screen panels sold separately)

Easily customize your space by configuring panels as the border of an outdoor room.





Decorative Screen Panel Frame Kit

### DECORATIVE SCREEN PANELS

Choose from a variety of architectural styles for a personalized look.





Freesia Aztek

### ENHANCED OUTDOOR LIVING

# ELEMENTS APPLIANCES & ACCENTS



WANT MORE KITCHEN, FIRE OR WATER FEATURES? ELEMENTSHOME.COM







FIRE PITS & BOWLS

Artisan fire features and planters to enhance the style of your space.



Artisan Cast Stone Rectangle Fire Pit

Artisan Cast Stone Square Bowl

### FIRE PIT INSERTS

Burner kits and inserts for easy installation of fire features.





Elements Round Gas Fire Pit Burner Kit

Smoke-less Fire Pit Insert

### ARTFORMS™ + ELEMENTS™

Our Artforms™ Modular Panel System is designed to work seamlessly with Elements™ appliances and accessories for the efficient installation of contemporary outdoor kitchens and living rooms.

See page 102

For outdoor living room and kitchen design ideas using Artforms and Elements, download our Idea Book.



**DESIGN TIP** 





### OUTDOOR COOKING (carts available for freestanding options)

Gourmet cooking appliances for outfitting your outdoor kitchen including grills, burners, smokers and more.



Elements Blue Diamond Kamado Elements Griddle

Elements Pro Built-In Grill

### OUTDOOR KITCHEN STORAGE

Storage and refrigeration for enhancing functionality.



Elements 2-Bin Trash Door



Elements Double Drawers




Elements 22" Outdoor Refrigerator ELEMENTS

**OUTDOOR LIVING** 

# LIGHTING SOLUTIONS



WANT MORE LIGHTING OPTIONS? BELGARD.COM/LIGHTING









### WALL & POST SCONCE LIGHTS Enhance visibility and illuminate entrances for guests.





Traditional Up &



Modern Sconce

### BISTRO LIGHTS

Add a festive vibe to your space for outdoor entertaining.



Hanging Edison Bistro Lights

### HARDSCAPE LIGHTS

Incorporate into walls, features and stairways for improved safety.





Replaceable LED Step & Wall Light

### COLOR CONTROL APP

Our lighting fixtures and lamps feature RGB color control as well as kelvin (warm - cool white), dimming, and zone control via Bluetooth' connection from your device. Search for "Tru-Scapes" in the app store.





Incorporate lighting in your design plans.
Illumination increases the amount of time you can spend outdoors, provides safety, creates ambiance and enhances the beauty of your design.

DESIGN TIP









### PILLAR LIGHTS

Extend time outside by lighting up columns and pillars.





Noble Pillar Light

### PAVER LIGHTS

Incorporate into patio borders and walkway paver patterns for improved visibility.



Traditional Low Voltage LED Paver Lights

### DOT LIGHTS

Install into pavers, slabs or decking to sprinkle illumination throughout your space.





2.5" In-Ground LED Dot Light


# MAINTENANCE & PROTECTION

### PROTECT YOUR INVESTMENT

For 40 years, Techniseal\* products have been trusted by residential and commercial hardscape installers. As a one-stop shop, Belgard offers Techniseal sealers, adhesives and edging to help you protect your purchase and achieve long-lasting results.



WANT MORE PRODUCT OPTIONS?
BELGARD.COM/TECHNISEAL







### REMOVE STAINS

Tackle tough surface stains with specially formulated stain removers.



Rust stain remover

C Technises Pro Series

Dirt & grease stain remover

### ELIMINATE EFFLORESCENCE

Maintain and restore the beauty of your hardscape surfaces.



Paver restorer removes haze created by some polymeric sands



Paver Prep dislodges efflorescence and ground-in dirt

### PREVENT WEEDS & FROSION

Enhance aesthetics, durability and stability of paver projects.



The smart choice for everyday installations



High-performance, the only real no-haze, no-dust alternative



Allow your pavers to cure prior to sealant application.

Discuss with your contractor, as cure time varies by climate.

Maintain the long-term beauty of your pavers by cleaning and resealing every 3 to 5 years.

### MAINTENANCE TIP







### STAIN RESISTANCE

Protect pavers or enhance color with top quality sealers.



Natural look with matte finish, preserves the natural beauty of pavers



Color Boost CB+ matte finish, enhances the color of pavers

### **ENHANCE STABILITY**

 $\label{eq:nextGel} NextGel^{\mbox{\tiny $M$}} \ technology \ ensures \\ stability \ of \ patios \ and \ walkways.$ 



Fortified hardscape concrete edging

### SUPERIOR STRENGTH

Bond construction materials 50% faster (8-minute bond time).



Hardscape foam adhesive





LIFETIME TRANSFERABLE LIMITED WARRANTY

# WE COVER A LOT OF GROUND

- TRANSFERRABLE WARRANTY
- TIMELY INVESTIGATIONS
- REPLACEMENT OF DEFECTIVE PRODUCT AT NO CHARGE

Oldcastle APG ("Belgard") is proud to inform you that all of our interlocking concrete paver and retaining walls ("Products") meet and/or exceed the requirements of ASTM C-936 and ASTM C-1372. Belgard guarantees its Products against these standards for the lifetime of the Product defined by ICPI. This guarantee does not apply to splitting, chipping or other breakage that could be caused by impact, abrasion or overloading. This warranty is transferable. The original proof of purchase is required.

This warranty is only valid if the material is installed under the guidelines of the CMHA or the Belgard Installation Guideline Manual. Improper installation voids this warranty. This warranty is for residential applications only and does not apply to commercial applications. It is recommended that the job is installed by a Belgard Contractor Program participant who guarantees their workmanship for a minimum of 3 years from the date of install. For warranty service, contact Belgard at 1-877-BELGARD. A service representative will investigate your claim within 10 business days. If the Belgard product fails to meet the specifications, Belgard will replace the defective product at no charge. Color matching cannot be guaranteed. Belgard will not be responsible for any replacement labor, consequential damages or incidental damages. This warranty gives you specific legal rights, and you may also have other rights which vary from state to state. Some states do not allow for the exclusion or limitation of incidental or consequential damages, so the above limitation or exclusion may not apply to you.

The warranties in this limited warranty are the only warranties applicable to the veneer products. There are no other warranties, representations, or conditions of any kind, express or implied, statutory or otherwise, with respect to the interlocking concrete paver or retaining wall products supplied by manufacturer, including, but not limited to, any implied warranties of merchantability or fitness for a particular purpose. All such warranties are hereby specifically disclaimed and manufacturer shall have no liability therefor, not withstanding (1) manufacturer's actual knowledge of any intended use of the interlocking concrete paver or retaining wall products or (2) any advice or representations that may have been rendered by manufacturer concerning the design, manufacture, fabrication, sale, use, installation or provision of the interlocking concrete paver or retaining wall products. No statement, product, or description by manufacturer or its employees or other representatives, in addition to or beyond this limited warranty shall constitute a warranty. Buyer agrees that its sole and exclusive remedies for breach of this limited warranty, and the sole and exclusive obligations of manufacturer with respect to any claims for breach of this limited warranty, shall be those remedies expressly set forth herein.



REGISTER YOUR WARRANTY
Belgard.com/Warranty

### **EXPLORE THE 2025**

## COLOR PALETTE



Explore the variety of colors within our portfolio palette. Color options do vary by product. Please refer to the individual product pages in this catalog or contact your Belgard Sales representative for specific availability.

Due to the natural materials in our products, colors may vary from those shown in our catalog. We recommend viewing actual product samples to ensure the perfect color and finish for each project.

### TONE-ON-TONE

Variations of the same color in adjacent shades and tones, typically used for products with contemporary aesthetics.



SCANDINA GRAY



SEPIA\*



 ${\tt HICKORY}$ 



SHADED GRAY




ANTHRACITE

**SOLIDS**Consistent color tone used throughout products used primarily for design accents or to create a neutral backdrop.



**BLENDS**Blends of three or more complementary or contrasting colors, creating a more dramatic look.





# COLLECTION REFERENCE CHART

PAVERS	ARTISAN	METROPOLITAN	NATURAL	HERITAGE	ENVIRONMENTAL	PORCELAIN
Aqualine™					•	
Basalt™	•					
Belgian Cobble <sup>®</sup>				•		
Brooklyn™				•		
Charlestone™				•		
Dimensions™		•				
Holland Stone				•		
Mega-Arbel®			•			
Noon						•
November						•
Origins™			•			
Papyrus™	•					
Quarziti 2.0						•
Slaton Plus™				•		
Travertini						•
Turfstone™					•	

CAPS, COPING, EDGERS & STEPS	ARTISAN	METROPOLITAN	NATURAL	HERITAGE	ENVIRONMENTAL	PORCELAIN
Anchor™ Caps				•		
Esplanade Caps			•			
Laguna™ Coping		•				
Marina™ Coping				•		
Anglia Edger™			•			
EdgeStone				•		
Granika Step®				•		
Landings™ Step			•		·	
Unico 2.0						•

WALLS	ARTISAN	METROPOLITAN	NATURAL	HERITAGE	ENVIRONMENTAL	PORCELAIN
Ashlar Tandem™			•			
Brisa® Wall			•			
Diamond®				•		
Diamond Pro® Quarried			•			
Diamond Pro® Smooth		•				
Diamond Pro Stone Cut®				•		
Diamond Pro® Straight				•		
Highland Stone®				•		
Lamina Tandem™			•			
Melville Tandem™		•				
Melville™ Wall		•				
Sterling*				•		
Weston Stone™				•		

KITCHENS & FIRE FEATURES	ARTISAN	METROPOLITAN	NATURAL	HERITAGE	ENVIRONMENTAL	PORCELAIN
Artforms™		•				
Bordeaux™ Series			•			
Melville™ Series		•				
Melville™ Fire Pit		•				
Weston Stone™ Fire Pit				•		

ARTISAN
Hand-tooled.
Contemporary.

METROPOLITAN
Smooth finish.

Clean lines.

NATURAL Stone textures. Sculpted. HERITAGE
Tumbled or soft edges.
Split face.

ENVIRONMENTAL

Permeable. Eco-friendly. PORCELAIN

High style.
Unbeatable durability.



# RESOURCES

### FOR THE HOMEOWNER



PLANNING GUIDE



CATALOG



FINANCING

### FOR THE PRO



RESOURCES



SPECIFICATIONS



FIND MY REP



### ARE YOU A HARDSCAPE HERO?

Belgard Contractors can submit their work to be judged by a panel of hardscape professionals to compete for monthly HARDSCAPE HERO awards. Each monthly winner becomes eligible for selection as the regional "HARDSCAPE HERO of the Year."

### 2024 HARDSCAPE HERO WINNERS

MARCH | IL Landscaping Experts Inc.

MARCH | IA Country Landscapes, Inc

APRIL | IL Pro Hardscape & Lawn

APRIL | SD Granberg Landscaping & Concrete

MAY | IL Contempo Stone Design

MAY | NE Mitera Landscaping LLC

JUNE | WI Wirth Services , Inc.

JUNE | IA Lohman Earth Works

JULY | IL Bellas Landscaping | Outdoor Living

JULY | MN Laurel Leaf Landscaping

AUGUST | IL CT Veach Landscaping & Construction

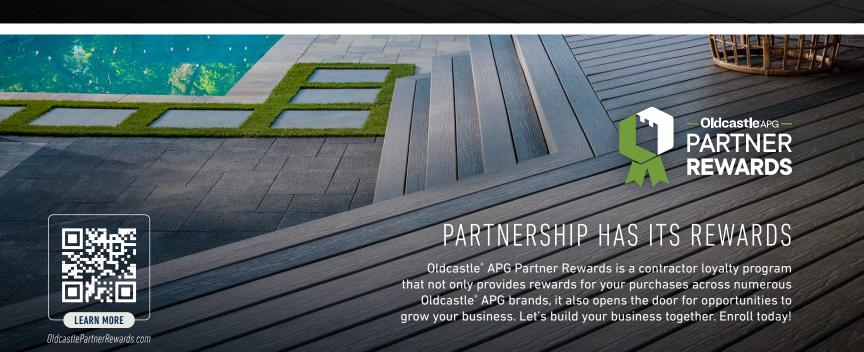
AUGUST | MN Maple Crest Landscape

HARDSCAPE HERO OF THE YEAR

HARDSCAPE HERO OF THE YEAR



Belgard.com/HardscapeHero



# **NOTES**



### NORTHFIELD CENTRAL

One Hunt Court Mundelein, IL 60060 Ph: 877-222-1557

N59 W14909 Bobolink Ave Menomonee Falls, WI 53051 Ph: 262-338-5700

3400 Bungalow Road Morris, IL 60450 Ph: 800-358-3003

### **NORTHFIELD WEST**

13450 Johnson Memorial Drive Shakopee, MN 55379 Ph: 952-351-9600

480 South 16th Street West Des Moines, IA 50265 Ph: 515-224-0200

National Ph: 877-235-4273

### STAY CONNECTED





@BelgardOutdoorLiving



Belgard



Belgard.com/Blog



Belgard

### PRODUCT INDEX

### PAVERS AND SLABS

Aqualine™	32
Basalt <sup>™</sup>	33
Belgian Cobble®	34
Brooklyn <sup>™</sup>	35
Charlestone™	36
Dimensions <sup>™</sup>	38
Holland Stone	43
Mega-Arbel®	44
Origins <sup>™</sup>	46
Papyrus™	49
Slaton Plus™	50
Turfstone <sup>™</sup>	51

### PORCELAIN

Noon	54
November	55
Quarziti 2.0	56
Travertini	58
Unico 2.0	60

### **WALL SYSTEMS**

Ashlar Tandem <sup>™</sup>	64
Brisa® Wall	65
Diamond®	66
Diamond Pro® Quarried	68
Diamond Pro® Smooth	70
Diamond Pro Stone Cut®	72
Diamond Pro® Straight	74
Highland Stone®	76
Lamina Tandem™	78
Melville Tandem <sup>™</sup>	79
Melville™ Wall	80
Sterling <sup>®</sup>	82
Weston Stone <sup>™</sup>	84

### CAPS, COPING, EDGERS & STEPS

Anchor™ Caps	88
Esplanade Caps	90
Laguna™ Coping	91
Marina <sup>™</sup> Coping	92
Anglia Edger™	94
EdgeStone	95
Granika Step®	96
Landings™ Step	98

### KITCHENS & FIRE FEATURES

Artforms™ Modular Panel System	102
Bordeaux <sup>™</sup> Series	104
Melville™ Series	106
Melville™ Fire Pit	108
Weston Stone™ Fire Pit	109

### **ACCESSORIES**

Heat & Shade1	12
Elements™1	14
Lighting1	16
Paver Care1	18





# QUALITY TO THE CORE

With Belgard, you get the nation's leading pavers and landscape walls backed by the foremost experts in the industry.

BELGARD.COM

© Copyright 2025 Oldcastle APG, Inc. All Rights Reserved. BEL24-D-251356

PICTURED ON THE COVER: DIMENSIONS" 18. BELGIAN COBBLE" WITH BRODKLYN" PAVER BORDER, & MELVILLE TANDEM" FIRE PIT WITH MARINA" COPING

CONTRACTOR: WIRTH SERVICES